

## Service Information for Broadcast Equipment

Date: 14/03/2003	Manual: 7 inch Viewfinder LDK 4019/00	No: SI	0889
Subject: HD - Deflection FETS somtimes defect at power up		<u>Sh:</u> 3	Sheet: 560 - 1

**Subject:** 8926 401 90001 7 inch Viewfinder

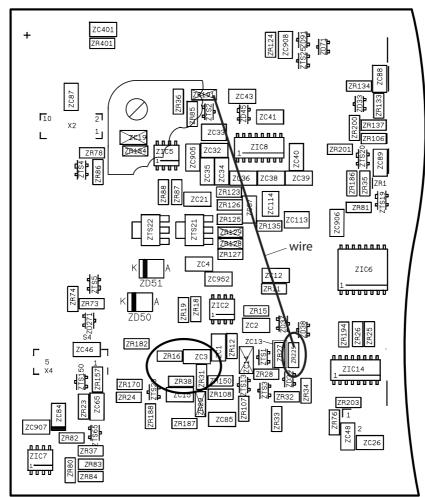
Problem: HD - Deflection fets (Ts63 and Ts64) sometimes defect at power-up system

**Result:** No picture output and no camera communication

**Solution:** Add modification as follows:

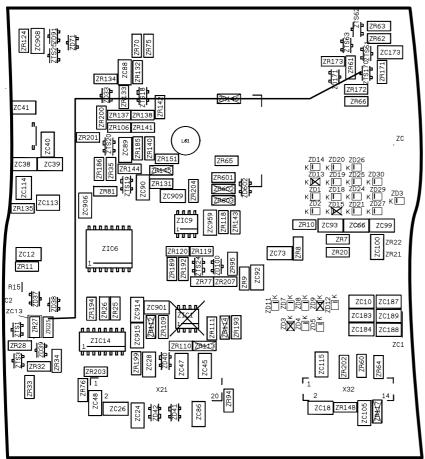
## On deflection board 3922 406 88691:

- Remove screening cap on the bottom side of this board.
- Remove wire between ZR225 and pad left from ZC43
- Replace ZR225 from 100K in to 220K (partnr:2322 724 22204)
- Remove ZC3
- Remove ZR16
- Replace ZR38 from 100K in to 470K (partnr: 2322 724 24704)



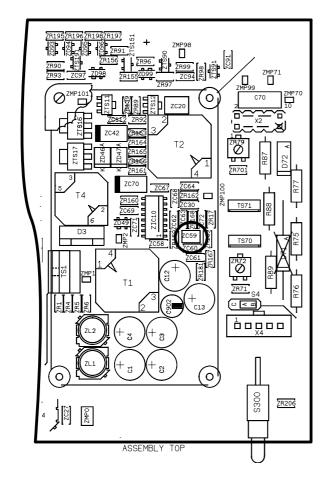






Connect wire between ZR225 and collector ZTS170. Do not replace screening cap.





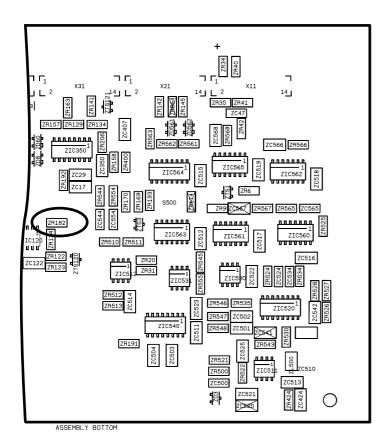
Remove screening cap on the top side of the board.

Replace ZC59 from 470nF into10nF

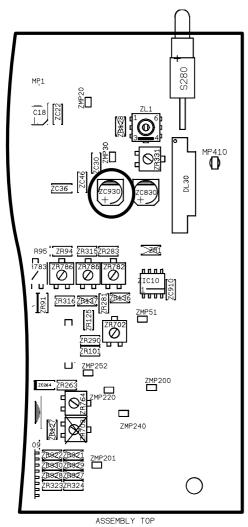
(partnr: 2222 892 10463) Replace screening cap.

Deflection board 3922 406 88691 will now have status 11.

## On Video main board 3922 406 88701:



Remove ZR182



Replace ZC930 into capacitor 470uF in place (partnr: 2222 036 24471)

Video main board 3922 406 88701 will now have status 09.